

FUND FACT SHEET MARCH 2025

Maybank All-Weather Quantitative Fund



Morningstar Rating as of 31-03-25 *Please refer to the Important Information section for the disclosure.

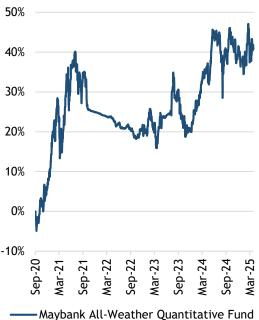
INVESTMENT OBJECTIVE

The investment objective of the Fund is to provide capital growth through investments in a portfolio of equities listed mainly in the Asia(ex-Japan) markets.

FUND FACTS		
Fund Manager	Robin Yeoh/ Mark Chua	
Fund Inception Date	2 September 2020	
Subscription Mode	Cash/SRS	
Minimum Investment	Retail: SGD1,000/USD1,000 Institutional: SGD100,000/USD100,000	
Sales Charge Management Fee	Up to 5%	
	Retail: 1.5% p.a.	
	Institutional: 1.0% p.a.	
ealing Frequency	Daily	
und Size (AUM)	SGD 6.19m (as of 28 th March 2025)	
SIN Codes	Class A - Accumulation USD Acc: SGXZ25267139 SGD Acc: SGXZ87642013 Class I USD: SGXZ45965498 SGD: SGXZ41561846	
Bloomberg Tickers	MAQWAAU SP (Class A - USD Acc) MAWQAAS SP (Class A - SGD Acc) MAWQINU SP (Class I - USD) MAWQINS SP (Class I - SGD)	

Fund Performance (Cumulative)

M RNINGSTAR



Source: Bloomberg as of 28th March 2025 Performance based on Class I - USD

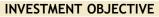
PERFORMANCE Class I - USD		PERFORMANCE Class A - SGD		
Returns	Portfolio	Returns	Portfolio	
1 month	2.55%	1 month	1.91%	
3 months	2.14%	3 months	0.26%	
6 months	-3.33%	6 months	0.84%	
Year-to-date (YTD)	2.14%	Year-to-date (YTD)	0.26%	
1 year	4.70%	1 year	3.46%	
3 year p.a.	4.44%	3 year p.a.	3.57%	
Since inception p.a. (Incepted on 2 September 2020)	7.77%	Since inception p.a. (Incepted on 2 September 2021)	2.38%	

Source: Data as of 28th March 2025. Maybank Asset Management Singapore Pte Ltd, BNP Paribas Securities Services, Singapore Branch. Past performance is not an indication of future performance. Returns are calculated on a NAV-NAV basis, net of fees and assuming all dividends and distributions are reinvested, if any.

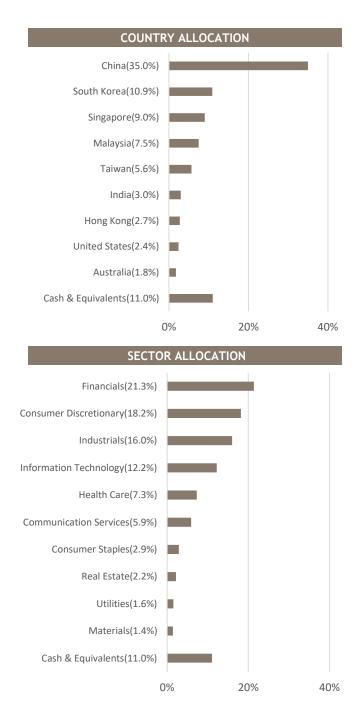


Investment Science

FUND FACT SHEET MARCH 2025 Maybank All-Weather Quantitative Fund



The investment objective of the Fund is to provide capital growth through investments in a portfolio of equities listed mainly in the Asia(ex-Japan) markets.



TOP 10 HOLDINGS				
HANWHA AEROSPACE CO LTD	2.4%			
PHARMARESEARCH CO LTD	2.1%			
POP MART INTERNATIONAL GROUP	1.7%			
AGRICULTURAL BANK OF CHINA-H	1.7%			
ITMAX SYSTEM BHD	1.6%			
HYUNDAI ROTEM COMPANY	1.6%			
SY HOLDINGS GROUP LTD	1.4%			
SEA LTD-ADR	1.4%			
XIAOMI CORP-CLASS B	1.4%			
ALIBABA GROUP HOLDING LTD	1.4%			
Total	16.7%			

Source: Data as of 28th March 2025. Maybank Asset Management Singapore Pte Ltd, BNP Paribas Securities Services, Singapore Branch. Past performance is not an indication of future performance. Returns are calculated on a NAV-NAV basis, net of fees and assuming all dividends and distributions are reinvested, if any.





FUND MANAGER'S COMMENTARY

Asian markets fell 0.2% in March due to uncertainties on US trade policy, worries of a US recession and weakened sentiment towards AI. President Trump's planned "Liberation Day" announcements on April 2 led to much speculation over the scope and extent of potential trade tariffs. A 25% tariff was announced on imported autos, disrupting key exporters such as South Korea and Taiwan, and negatively affecting semiconductor and industrial stocks. Meanwhile, concerns of a potential US recession intensified with JP Morgan US economists citing a 40% probability of a recession this year. The Fed revised down its estimates of US GDP growth, setting the stage for a potential easing in monetary policy later in the year. Sentiment towards AI weakened, as increasing capital expenditure and lower AI chip usage intensity weighed on AI-related stocks. The technology sector was the worst-performing sector across major markets such as China, Japan and Australia.

Market performance was mixed across the region. India was the best performer, rising by 9.2% in a recovery from the February sell-off. Besides being less affected by tariff risks, high frequency indicators showed economic recovery, supported by the Reserve Bank of India's easing of banking system liquidity and an appreciation in the Indian Rupee. China rose 2.0%, with strong governmental support offsetting potential tariff uncertainty. Authorities in Beijing concluded their Two Sessions meeting and announced new policies to stimulate consumption. Earnings revisions showed stability, with the Materials sector growing but Real Estate sector lagging. ASEAN rose 1.6%, remaining relatively stable. Indonesia's banks announced generous dividend and buyback plans, supporting market gains. Korea fell 1.4% following the US auto tariff announcement. Export sectors such as semiconductors, chemicals/metals, auto, and electrical equipment, saw large corrections. Taiwan was the worst performing market, falling by 11.2%, as it was affected by weakening sentiment towards AI stocks and reduced tech demand. Gold prices surpassed \$3,000 on higher safe haven demand during a period of high uncertainty.

Outlook and Strategy

The fund returned 2.6% in March, due to strong returns from our stocks picks in Hong Kong, Singapore and Philippines.

As we write, President Trump's "Liberation Day" tariffs were worse than we expected in terms of its breadth and intensity. The 10% base tariff on all imports would affect all trading partners, while over 60 countries with large trade deficits with the US would face steep tariffs. Asia is hit hardest, with Vietnam, China, and Bangladesh facing tariffs of 34-49%. The average US import tariff now stands at ~25%, with an estimated 2% impact to US GDP. As the US pivots towards isolationism, we expect the world economy to shift from synchronized financial cycles towards more desynchronized cycles. Geographic diversification becomes increasingly important and regional markets may now chart more independent paths, offering opportunities for astute investors.

With US growth slowing, we are rotating from cyclical markets like Taiwan and Korea towards more domestically driven markets like Australia, India and China. We also like Singapore due to strong corporate balance sheets, low tariff exposure, and robust fiscal reserves. We advocate a defensive yet nimble approach - balancing stability while identifying potential winners that can turn chaos into opportunity. A well-diversified portfolio remains the best tool for navigating uncertainty.



FUND FACT SHEET MARCH 2025 Maybank All-Weather Quantitative Fund



IMPORTANT INFORMATION

This document has been prepared solely for informational purposes with no consideration given to the specific investment objective, financial situation and particular needs of any specific person and should not be used as a basis for making any specific investment, business or commercial decisions. This document does not constitute (1) an offer to buy or sell or a solicitation of an offer to buy or sell any security or financial instrument mentioned in this document and (2) any investment advice or recommendation. Investors should seek financial or any relevant professional advice regarding the suitability of investing in any securities or investments based on their own particular circumstances before making any investments and not on the basis of any recommendation in this document.

Past performance is not an indication of future performance. The Fund or any underlying fund may use or invest in financial derivative instruments. Investors should note that the value of units and income from them, if any, may rise or fall. Accordingly, investors may receive less than originally invested. Investors should be aware of the risks involved when investing. Please seek clarification on the potential risks that may arise prior to any decision made to invest in any investments. Investments in fund are not deposits in, obligations of, or guaranteed or insured by Maybank Asset Management Singapore Pte Ltd. A copy of the prospectus or offering document is available and may be obtained from Maybank Asset Management Singapore Pte Ltd and its appointed distributors or our website (<u>www.maybank-am.com.sg</u>). Investors should read the prospectus/offering document (including risk warnings) before deciding to invest.

The opinions, analysis, forecasts, projections and/or expectations (together referred to as "Information") contained herein are inputs provided by entities within Maybank Asset Management Group which have been obtained from sources believed to be reliable and are based on the technical investment expertise. Maybank Asset Management Group makes no representation or warranty, expressed or implied that such Information is accurate, complete or verified and should not be relied to as such. The Information contained herein are published for the recipients' reference only and is subject to change without notice. Maybank Asset Management Group accepts no liability for any direct, indirect or consequential loss arising from use of this presentation. No part of this document may be distributed or reproduced in any format without the prior consent of Maybank Asset Management Group. This advertisement has not been reviewed by the Monetary Authority of Singapore.

* Morningstar Rating: © Morningstar 2025. All Rights Reserved. The information contained herein: (1) is proprietary to Morningstar and/or its content providers; (2) may not be copied or distributed; and (3) is not warranted to be accurate, complete or timely. Neither Morningstar nor its content providers are responsible for any damages or losses arising from any use of this information. Past performance is no guarantee of future results.

For more information or to obtain a copy of the prospectus: <u>MAMSG_enquiries@maybank.com</u> Tel: +65 6231 5082/ 6231 5083/ 6231 5084 Facsimile: +65 6339 1003 www.maybank-am.com.sg Maybank Asset Management Singapore Pte Ltd 2 Battery Road #08-01 Maybank Tower Singapore 049907 Company Registration No. 200812589K